



#### TEST FARMS

#### SUB-GRANTING AGREEMENT

concluded in MADRID, on 2<sup>nd</sup> of November 2022

by :

AIVOTEC, s.r.o. Na Sádkách 2798/9, 767 01 Kroměříž VAN : CZ24172138

(hereinafter referred to as "Subgrantee")

and

EIT Food CLC South Registration number: C.I.F. B-87964060 having its registered seat at: Calle de Serrano Anguita, 13, 28004 Madrid represented by Begoña Perez Villarreal, Director of CLC South

(hereinafter referred to as "CLC").

(Subgrantee and CLC hereinafter collectively referred to as the "Parties")

on the above mentioned day in accordance with the following terms and conditions:

1. Definitions:

EIT means the European Institute of Innovation and Technology in Budapest, Hungary;

**EIT Food** is the international non-profit association with scientific purpose governed by the Belgian Law, having its registered office in Belgium;

**Framework Partnership Agreement ("FPA")** means the agreement between EIT Food ivzw and the EIT. The FPA lays down the conditions under which the EIT Food ivzw and EIT work together, a.o. with respect to organising the activities and receiving the funding from EIT;

**Specific Grant Agreement ("SGA")** means the agreement concluded between the EIT and the EIT Food ivzw, if the EIT has decided to award a specific grant to the EIT Food ivzw for the Relevant Year, in accordance with Article 2.2 of the FPA.

- This agreement (hereinafter referred to as "Agreement") is based on Test farms: Terms and Conditions published on the website <u>https://www.eitfood.eu/Entrepreneurship/projects/test-farms</u> (hereinafter referred to as "Terms and Conditions").
- 3. Test farms project is implemented in the framework of EIT Food RIS Innovation Grants (EIT Food KAVA # 18265-22). CLC is providing the support to the Subgrantee through the following actions as part of the Test Farms programme for the period of 1 year from the date of signing the Agreement:
  - 3.1. Match-making the Subgrantee with the right farmer or organisation, in terms of conditions Subgrantee needs to test its product or service.
  - 3.2. Assisting the Subgrantee through the testing process by providing the advice of agricultural experts and support of the CLC team members.

# Pilot plan

Startup name	AIVOTEC, s.r.o.			
Farmer - name	Domenico De Martino			
Farmer - location	Via Mazzini, 90 84030 Montesano 5/M (SA)			
Date				



Testing of the use of the soil conditioner MicroCHAR® was aimed at its effects regarding changes in soils microbiome (bacteria, fungi). The anticipated effect is the development of soils bacteria and fungi, especially of the genus used in the production of MicroCHAR®.

As part of the handover of MicroCHAR®, soil samples were taken and subsequently stored in the laboratory of Institute of Biochemistry, Faculty of Science, Masaryk University in Brno.

After the end of the growing season, soil samples from the same areas were taken again.

The farmer decided to choose tomatoes grown in a greenhouse as a test crop. MicroCHAR® was dosed under each plant at 10g, equivalent to 150 kg per hectare.

The variant of the soil conditioner MicroCHAR® used contained:

- 75% softwood biochar (580 °C, 30 minutes)
- 10% poultry manure
- 14.5% water with binder
- 0.5% mixture of spores of mycorrhizal fungi, Trichoderma fungi and Basillus bacteria.

Task	start date	end date	person responsible
Field planning at thge test site	02/2023		J. Kana, T. Kana
Application of MicroCHAR® to soil	03/2023	05/2023	Mimmo De Martino
Sowing corps	03/2023		Mimmo De Martino
Demonstration day	03/2024		Alessio Corti
Harvesting	07/2023	09/2023	Mimmo De Martino
Sampling	10/2023		Mimmo De Martino
Evaluation of tests	11/2023	02/2024	J. Lochmann

# **Test results**

The basic premise of the MicroCHAR® soil conditioner is:

- To promote the development of soil bacteria and mycorrhizal fungi, which together increases the availability of soil organic nutrients to plants,
- Increase in the natural resistance of the plants to pests and stress situations,
- Better overall condition during the growing season accompanied by higher production yield and quality.

## A note to initial expectations

As part of our participation in the Test Farms program, we wanted to test the general consequences of applying the MicroCHAR® soil conditioner to a randomly selected farmer with a preference for lower quality soils, ideally affected by the negative effects of conventional farming. By comparing with this sort of conventional practice, we could evaluate the expected positive trends that a change of approach might bring.

We were honestly at a loss as to the choice of testing site... We arrived with our product at the farm of an organically farming, likeable farmer who takes a great care of the soil in his foliar houses "as if they were his own"! In March, preparations for the growing seasons are underway with an intercrop intensively fertilized by a dozen of hens. A joyful view of a place where we really could not see room for improvement...

We have taken the first set of samples of soil of high quality with exemplary texture, hoping that at least below the surface, there will be the expected and demonstrable change.

#### Subjective evaluation of farmer Mimmo

The testing did not include detailed mapping of changes in yield or quality of cowpea production using quantification methods. The positive effect of using MicrroCHAR® is documented by the subjective comments of the farmer.

"When transplanting tomatoes last year, I used a product called biochar, provided to me by Biohuel, a startup from the Czech Republic. By incorporating this material into my practices, I found a significant increase in tomato yields, along with increased plant resistance to disease and environmental stresses. This confirms the potential of biochar as an effective solution to improve soil fertility, reduce the use of chemical fertilizers, and promote plant health. Its ability to retain nutrients and water in the soil, along with its carbon sequestration action, makes it a very beneficial ecological choice for farmers like me who aim for sustainability. Thanks again for everything, I am very very satisfied".

Link to video with message

https://www.aivotec.cz/wp-content/uploads/2023/09/VID-20230802-WA0018.mp4

#### Evaluation of soil samples

The analyses of the samples were carried out by the team of the Associate Professor Jan Lochman in the laboratory of the Institute of Biochemistry, Faculty of Science, Masaryk University in Brno. The soil microbiome is a highly complex and intricate system, which is influenced by many factors and processes, led by soil processing and replenishment of substances in the context of crop cultivation. Mechanical tillage and climatic conditions are important factors influencing the soil microbiome. This makes its development difficult to predict.

Influencing the composition of the soil microbiome to "engineer" changes is theoretically possible in defined zones, such as the root system, by purposefully "inserting" bacteria or fungi with a defined function. Mostly nitrogen-fixing bacteria and mycorrhizal fungi are "installed" in this way.

The future development of such artificial colonization of soil aggregates is uncertain due to the lack of knowledge of the current composition of the soil microbiome and thus its reaction to newly introduced genera and species. The deliberate addition of species must, from a scientific point of view, be accompanied by biological analyses of soil samples to determine the underlying trends of the complex response. These analyses are particularly difficult for complex biological soil elements. It is therefore necessary to target the analyses to the presence of specific bacterial species and the results can only be interpreted as a change in colonization rates. However, even this will not provide a statement about the activity of specific bacteria.

The analyses are based on the raw data of the detected occurrence of "Bacteria" "Fungi", sorted in a contingency table at two taxonomic levels "class" and "family". From these, only statistically significant differences in the end/beginning ratio were filtered out.

For significant abundances of a particular bacterium/fungus in the sample, the taxa found in the MicroCHAR® sample were indicated.

In general, better results are found for soil fungi, where more significantly altered taxa present in MicroCHAR® are also found, which can be interpreted as a directly dependent effect of its application.

Considering the possible scale of soil sampling and analyses due to the minimal financial budget, the analyses were performed in independent duplication, so that the conclusions only affect major trends.

The analysis of alpha I beta diversity indicates, in the case of alpha diversity, a significant increase in the Shannon index after the growing season for fungi. No significant change was defined for bacteria.

In the case of beta diversity, no significant change was defined, only in the post-harvest samples, there is little more variance between samples, which can be clearly seen with the scatter of the dots.

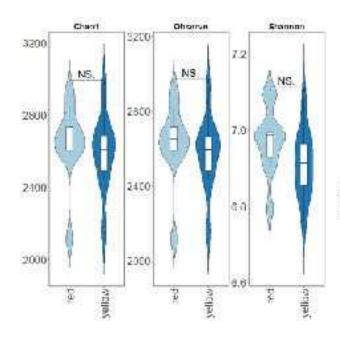
A significant increase in the abundance of bacteria and fungi with a significant change was defined at different taxonomic levels. Since the ratio is red vs yellow, negative numbers mean higher abundance at the end of the period and probably can be associated with the application of MicroCHAR®.

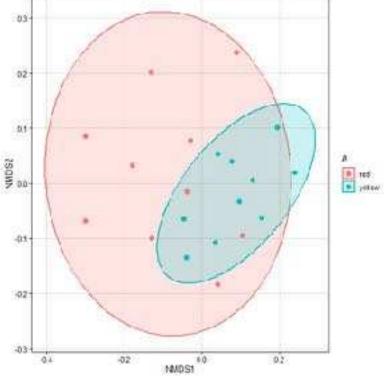
Based on the analyses, it can be concluded that there was a significant increase in both soil fungi and bacteria after MicroCHAR® application and therefore a positive development of the soil microbiome complex. From a scientific perspective, it would be advisable to continue the application and sample analyses in subsequent growing seasons and monitor the continuation of the established trends.

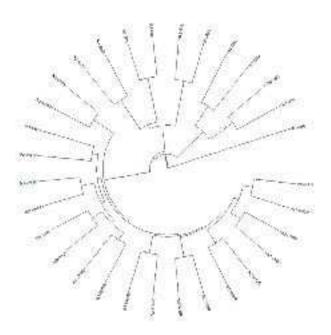
## Project EIT FOOD Test Farms

### MicroCHAR®

Populy Reco	# Soudet2 okt Avi8 #	Souderzbk2 Av# =	Sou dot a lakt BRL *	Son dot z bitž Ski. 👻	Spelotz birt UHL	Patio (End/Start) *	P volue - T
Attirocacteria	2638	2282	4442	4498	22655	1.8	6,067
Alpha wo wo bacteria	98.79	9104	1 2523	120599	3527	1,3	6,016
cacteriapor s	508	1012	215	644	0	0.7	6,047
BD2-11 terrestrial group	124	113	90	58	0	0.8	0,054
Chipse tena	218	708	546	1036	e.	1,4	6,023
Deinobacci	2	11	41	53	C	5,2	0,004
Eluaim crobia	3	6	18	21	6	4,3	0,039
fimbalm:nacia	41	35	57	50	c	1,5	6,074
Carrimagint-chardeda	9496	10103	7437	7716	0	0,A	£,021
the optimations	25A	725	104	112	6	0,5	6,061
N6	1216	1352	1017	875	0	0,7	0,022
Cligo Seeco	138	143	84	78	0	0,6	6,066
Parculusciente	n	a	4	<u></u>	9		6,000
Pulyanga	1844	1458	1878	1358	a	1,2	0,016
Subgroup 22	55	64	16	7	6	0.2	6,016
Bubgroup B	191	228	107	76	0	0.4	6,059
Surrertaela	90	98	204	242	0	2,4	0,021
Vampiny brion a	9	20	75	85	C	5.4	6.031



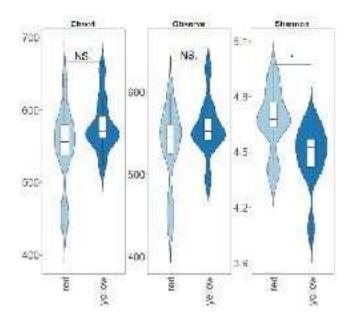


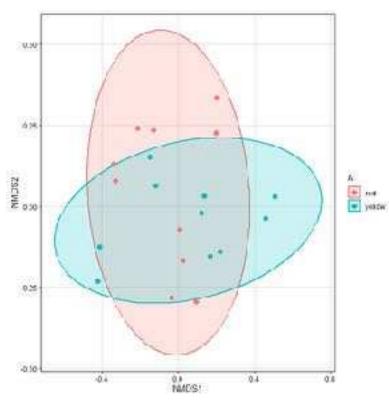


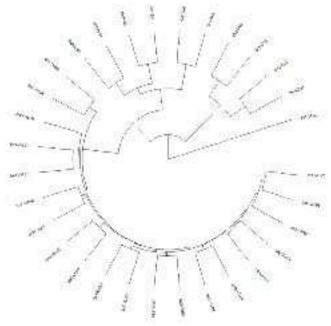
## Project EIT FOOD Test Farms

## MicroCHAR®

Popusor Hidk0	▼ Součetafki 4vi7 ▼ 5	Soute: 124.17 -	Souberafk1-Site 🔻	Souderark2-SQL +	Soudiscriki-UIIL +	Rado (CristStat) -	P-value -1
azigercomycetes	18	A STATISTICS CONTRACTOR	2.29	285	14		0,010
Apheidemycetta	12		31	- 24	0	1.3	6,647
L.D.I. Margaretes	3807	38.73	12973	13482	1460	3,8	6,601
<ul> <li>Rickellionysetes</li> </ul>	6	16	08	45	0	4,2	8,837
c_Leasarayodka	41	241		105	2352	1.1	.0.035
- Mucatamyoeles	757	\$10	1863	2449	0	4.8	6,620
cComecates	2531	2187	176	668	6	1,5	68.840
Disprischengestes	.45	41		7		6,7	6,609
Sociation, cene	444	48	0419	2588	32.46	6,8	6110,0
E_Tremeliony/celes	145	163	596	501	1534	12	R.R.32
_undeschet_Razebrery or a	4	10	31	.74	0	6.8	6,616
: Waterskingsezes	6	13	32	42	91	2.2	5,649
tāk.	14051	12214	542	253	152	£,1	6,606









Farm Domenico De Martino and farmer Mimmo





# Project EIT FOOD Test Farms



soil sampling

forwarding MicroCHAR®



# Project cost accounting

PROJECT EIT FOOD TestFarms		AIVOTEC S.T.O., CZ
PRODUCTION MicroCHAR*	160	6
SAMPLE DELIVERY (BUSINESS TRIP)	2 112,09	٤
purpose of the trip	MicroCHAR*	nandover, sampling, test design
destination	Farma Dome:	n co DeMArtino, Via Mazzini, 90 84030 Montesano
deadline	25.02.2023	- 28.02.2023 , 05.03.2023
number of days	5	
Passengers	Jan Káňa	38 h
	Tomáš Káňa	38 h
	Jana Káňová	38 h
travel allowances	750	E
costs billed	1 362,09	E
include		
fue	245 21	ε
toll	250,2	E
Accommodation	544.68	ε
other costs	312	E
ANALYSIS OF SOIL SAMPLES	950	E
set 1	250	£
set 2	250	E
Evaluation	400	
CELKOVÉ NÁKLADY PROJEKTU	3 222	6